# A Vision for Urban Transport, People and Freight

**Garrett Emmerson, Chief Operating Officer** 

London Streets,

**Transport for London** 



## London's Road Network

- There are around 28m transport trips in London every day.
- Over 80% of all passenger journeys, including:

around 10m car trips;
6 million bus journeys;
5million walking trips;
0.5m cycling trips;
0.2m taxi journeys;
nearly all freight movements,
use the road network in London

But London is a growing city: London Plan predicts 1 million more people & 750K more jobs in London by 2031.





## Transport & CO<sub>2</sub>

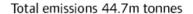
London's Climate change target is a 60% reduction in the City's CO2 emissions by 2025, from a 1990 base

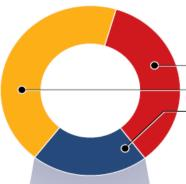


## N

### Transport & CO<sub>2</sub>

2008 London CO2 emissions

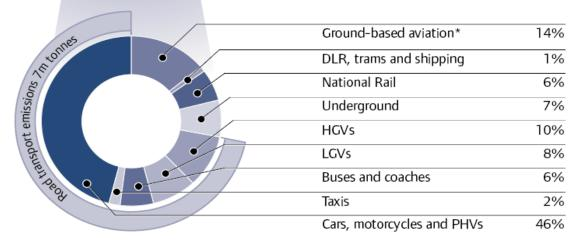




	Homes	35%
	Workplaces	43%
7	Ground-based transport	22%

2008 London ground-based transport CO2 emissions

Ground-based transport emissions 9.7m tonnes






## CO<sub>2</sub> & the Mayor's Transport Strategy

#### 3 Themes:

- Improved Operational efficiency
- Supporting & enabling the development of low carbon vehicles
- Promoting Carbon efficient mode choice





### **Improving Operational Efficiency**


















#### **Supporting Low Carbon Vehicle Development**











## **Promoting Carbon Efficient Mode Choice**







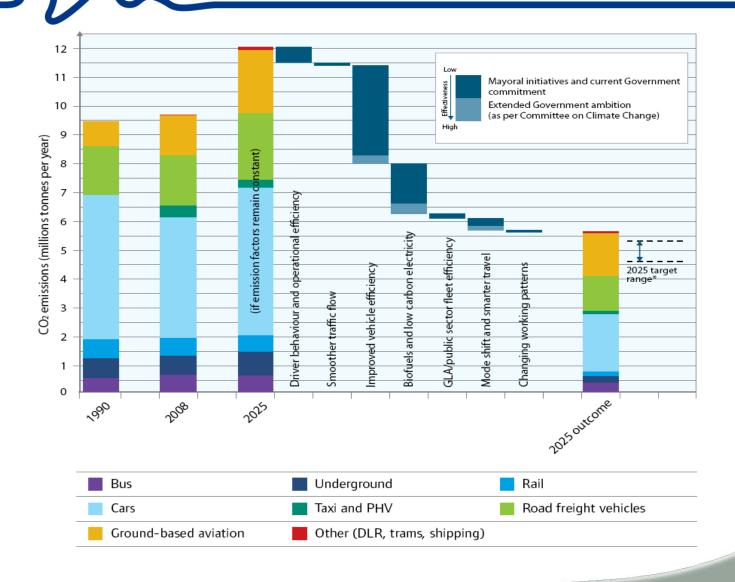








#### **Carbon Dioxide emissions**





S

..... A low carbon vision for Transport?

